




LP DUAL SLIDING DOOR

Product Specifications



Đ

Key Features

Custom Sizes

Rigid Design

Clear Panels

Soft Closing

Self Supporting

No Threshold

Auto Door Closer

Smooth Actuation

Door & Frame

Panel Inserts

(Optional)

Physical Properties

Tensile Strength Aluminum 22,000 psi

Material

Ordering Information

 Max Width
 160.00" (4064 mm)

 Max Height
 100.00" (2540 mm)

 Max Width
 92.00" (2336.8 mm)

 Min Height
 80.00" (2032 mm)

Shipping Physical Properties

Weight 275 lbs. Approx
Components 7 Major Components

3mm — Acrylic Flammability

Smoke Dev. ASTM E84 385 Flame Speed ASTM E84 140

Horizontal Burn ASTM D635 1.18 in/min (29.97 mm)

UL Horizontal UL94 94 HB

4mm — Twin Wall Polycarbonate Flammability

Smoke Dev. ASTM E84 40 Flame Spread ASTM E84 5

3mm - FM4910 Flammability

UL94 V0FM4910 Yes



Product Options

Clear or Black Finish

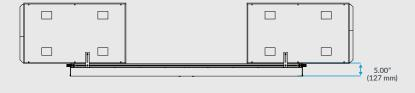
Digital Keyed Lock

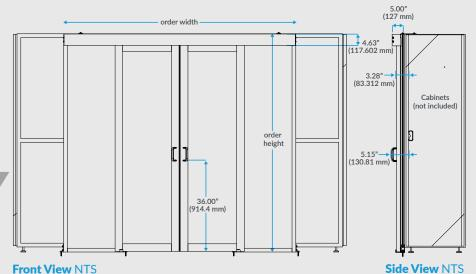
Bi-Parting Opening

Custom Logo Branding

Drawings

Top/Plan View NTS





Effective Opening Chart

Frame Width	Opening Size
92.00" (2336.8 mm) 100.00" (2540 mm) 120.00" (3048 mm)	36.50" (927.1 mm) 41.50" (1054.1 mm) 51.50" (1308.1 mm)
160.00" (4064 mm)	71.50" (1816.1 mm)